# SAN ANTONIO WATER SYSTEM

SAWS Desalination Production Well Construction Services – Package I Wells BGD 5-8 Job No. : 10-8610 Solicitation No.: B-11-036-DD

> Addendum No.: 1 February 7, 2012

To the Respondent of Record:

This Addendum, applicable to work designed above, is an amendment to the bidding documents and such will be a part of and included in the Contract. Acknowledge receipt of this Addendum by the entering the Addendum number in the space provided in submitted copies of the Price Proposal.

## A. Division 0 – BIDDING AND CONTRACT REQUIREMENTS

- CHANGE IN PROPOSAL DATE Section IV – INVITATION FOR COMPETITIVE SEALED PROPOSALS: The Proposal Date for this Project has been changed from <u>2:00 p.m., February 17, 2012</u> to <u>3:00 p.m., February 20, 2012.</u> The place for submittal of Proposal remains the same.
- 2. INSTRUCTIONS TO RESPONDENTS Section IR – INSTRUCTIONS TO RESPONDENTS: Delete Paragraph 4., Page IR-2, and replace in its entirety with:

"4. Proposals must be submitted with the original price proposal form attached herein and shall be sealed in an envelope or box with all other required original documents in an envelope plainly marked on the outside with the job number, date and time of the solicitation deadline, the solicitation number, and the project name. A second box or envelope plainly marked shall also be submitted with the required number of copies.

- 3. INSTRUCTIONS TO RESPONDENTS Section IR – INSTRUCTIONS TO RESPONDENTS: Paragraph 9., Page IR-4, Delete "In all cases, the written unit price in the offer shall govern."
- 4. SUPPLEMENTARY INSTRUCTIONS TO RESPONDENTS

Section SIR – SUPPLEMENTARY INSTRUCTIONS TO RESPONDENTS: Paragraph 2.A.c.i.h., Page SIR-3, Delete "Please note that the Contractor is required to provide and maintain a drilling rig with a minimum 200,000-lb. hook load capacity for well construction." and Replace with "Please note that the Contractor is required to provide and maintain a drilling rig with a minimum 150,000-lb. hook load capacity for well construction."

5. SUPPLEMENTARY INSTRUCTIONS TO RESPONDENTS Section SIR – SUPPLEMENTARY INSTRUCTIONS TO RESPONDENTS: Delete Paragraph 2.B.c., Page SIR-6, and replace in its entirety with:

"c. Proposals shall be submitted in two (2) separate envelopes or boxes 1) Original (including the price proposal) 2) Seven (7) copies."

SUPPLEMENTARY INSTRUCTIONS TO RESPONDENTS Section SIR – SUPPLEMENTARY INSTRUCTIONS TO RESPONDENTS: Delete Paragraph 2.A,c.iii., Page SIR-3, and replace in its entirety with:

"iii. The Proposal with the lowest price total will receive 25 of the available thirty (30) points. All other proposals will receive a percentage of the 25 points based on a comparison with the lowest priced proposal.

Example:

6.

Proposal	Amount	Calculation	Points Earned
A	450,000	(250,000/450,000) x 25	14
В	300,000	(250,000/300,000) x 25	20.75
С	250,000	(250,000/250,000) x 25	25

The remaining five (5) points will be available for proposals that meet or are less than the estimated construction cost. The points will be distributed as follows:

- >15% below the estimated construction cost = five (5) points
- 14.99% 11% below the estimated construction cost= four (4) points
- 10.99% -7% below the estimated construction cost = three (3) points
- 6.99% 3% below the estimated construction cost = two (2) points
- 2.99 % or 0% below the estimated construction cost = one (1)"

## 7. SUBMITTAL CHECKLIST

Section CL – SUBMITTAL CHECKLIST: Replace Document in its entirety.

## 8. PRICE PROPOSAL

Section PP – PRICE PROPOSAL: Replace this Document in its entirety. Replace pages PP-1 through PP-9 with revised pages PP-1 through PP-10.

- PROPOSAL CERTIFICATION
   Section BP PROPOSAL CERTIFICATION: Delete Page BP-3. The revised Proposal Certification page is included as Page PP-10 of Section PP - PRICE PROPOSAL.
- GOOD FAITH EFFORT PLAN Section GFEP – GOOD FAITH EFFORT PLAN: Replace Document in its entirety.
- 11. SMWB SUBCONTRACTOR REPORTING Section SMWB – SMWB Subcontractor Reporting: Replace Document in its entirety.
- GENERAL CONDITIONS Section GC – GENERAL CONDITIONS OF THE CONTRACT: Page GC-20. Remove Section 5.7.1.1.8., Page GC-20. Builder's Risk line of coverage from Article V. CONTRACTORS RESPONSIBILITIES, Section 5.7 Contractors Insurance Requirements of SAWS General Conditions as Builder's Risk insurance will not be required. All other insurance requirements remain.

## **B. Division 1 – GENERAL REQUIREMENTS**

1. Section 01270 – MEASUREMENT AND BASIS OF PAYMENT: Page 01270-7, Delete Item No. 12 and replace in its entirety with:

"Item No. 12 - Furnish and Install 16-Inch nominal diameter High-Strength, Low-Alloy (ASTM A 606-04) Steel Casing

- 1. <u>Description</u> This item includes all work associated with furnishing and installing 16-inch nominal diameter high-strength, 0.375-inch wall thickness, low-alloy (ASTM A 606 Type 4) steel casing (constructed in accordance with ASTM A 139), and casing vent. The work includes providing all materials, labor, supervision, equipment, tools, and all other incidentals necessary to complete the work in place and restore the site to its original condition.
- 2. <u>Measurement</u> Measurement of the item "Furnish and Install 16-Inch nominal diameter High-Strength, Low-Alloy (ASTM A 606-04) Steel Casing" will be based on the number of linear feet of casing (including 3 feet above ground) installed, tested, and accepted, all in accordance with the Contract Documents.
- 3. <u>Payment</u> Payment for furnishing and installing 16-inch nominal diameter. high-strength, low-alloy (ASTM A 606 Type 4) steel

casing (constructed in accordance with ASTM A 139)shall be at the unit price per linear foot indicated in the Bid Schedule, which price shall constitute full compensation for the completed WORK all in accordance with the Contract Documents. This includes, but is not limited to, all materials, tools, labor, equipment, supplies, permits, removal and disposal of waste or excess materials, etc. necessary to have the 16-inch nominal diameter high-strength, low-alloy (ASTM A 606 Type 4) steel casing (constructed in accordance with ASTM A 139) installed, tested, accepted, and ready for use as its intended purpose. Payment for this item will not be made until the results of the continuous alignment survey and casing pressure testing are received and accepted by the ENGINEER."

2. Section 01270 – MEASUREMENT AND BASIS OF PAYMENT: Page 01270-9, Delete Item No. 15 and replace in its entirety with:

"Item No. 15 - Furnish and Install 10-Inch Nominal Diameter, Type 316L Stainless Steel Blank Pipe

- 1. <u>Description</u> This item includes all work associated with furnishing and installing 10-inch nominal diameter, 0.365-inch wall thickness, Type 316L stainless steel casing constructed in accordance with ASTM A 778. The work includes providing all materials, labor, supervision, equipment, tools, and all other incidentals necessary to complete the work in place and restore the site to its original condition.
- 2. <u>Measurement</u> Measurement of the item "Furnish and Install 10-Inch Nominal Diameter, Type 316L Stainless Steel Blank Pipe" will be based on the number of linear feet of casing installed, tested, and accepted, all in accordance with the Contract Documents.
- 3. <u>Payment</u> Payment for furnishing and installing 10-inch nominal diameter, Type 316L stainless steel casing constructed in accordance with ASTM A 778 shall be at the unit price per linear foot indicated in the Bid Schedule, which price shall constitute full compensation for the completed WORK all in accordance with the Contract Documents. This includes, but is not limited to, all materials, tools, labor, equipment, supplies, permits, removal and disposal of waste or excess materials, etc. necessary to have the 10-inch nominal diameter, stainless steel casing installed, tested, accepted, and ready for use as its intended purpose."
- 3. Add Section 01322 CONSTRUCTION PHOTOGRAPHS AND VIDEO SURVEYS: Pages 01322-1 through 01322-2.

## C. Division 2 – SITE WORK

- 1. Section 02634 WILCOX PRODUCTION WELLS: Page 02634-5, Delete Paragraph 2.01.B. and replace with:
  - "B. Well Casing: The well casing shall be 16-inch nominal diameter with a minimum wall thickness of 0.437-inch. The CONTRACTOR will be required provide line item prices for casing. SAWS will make the casing material selection based upon the bids received. The following casing materials are acceptable:
    - 1. High-strength, low-alloy (HSLA) steel casing meeting the requirements of ASTM A 606-04 and constructed in accordance with ASTM A 139. The well casing shall be 16-inch nominal diameter with a minimum wall thickness of 0.437-inch and factory assembled in sections of not less than 20 feet in length. Smaller lengths of 5 and 10 feet may be used upon approval of the ENGINEER to accommodate the final well design.

The casing lengths shall be joined using a welding collar installed at the factory or joined with plain ends beveled for welding. Collars shall be high strength, low alloy steel meeting the requirements of ASTM A 606-Type 4, of the same type and thickness as the corresponding casing section, 2-inches minimum in width, rolled to fit the outside diameter, and welded to the casing section. The inside edge of the casing collars shall be ground or sufficiently scarified to remove sharp edges or burrs. Section ends shall be machined flat perpendicular to the axis of the casing and shall not vary more than 0.010 inch at any point from a true plane at right angles to the axis of the casing. Casing joints shall be welded in accordance with ANSI/AWS D1.1 and AWS D10.9."

- 2. Section 02634 WILCOX PRODUCTION WELLS: Page 02634-6, Delete Paragraph 2.01.D. and replace with:
  - "D. Production Casing: The production casing shall consist of stainless steel wire wrapped screen sections and stainless steel blanks in between screen sections.
    - 1. Traditional rod-based or pipe-based, wire-wound, continuous-slot screen well screen shall be used. Where specified, the well screens or any pipe base shall be 10-inch nominal diameter and manufactured of AISI Type 316L stainless steel. The well screens shall be Weatherford Johnson® Screens or equal. Screens installed above a depth of 1,900 feet shall be rod-based of at least extra heavy construction. The well screens shall be designed and manufactured

to withstand tensile and collapse pressures for typical installation to the depths of their settings. Provide data on the collapse pressure and tensile strength of the screen. The well screens shall utilize the continuous slot, rod-based, wire-wrapped design with V-type wire to provide maximum inlet area consistent with strength requirements. Screened intervals may include blank sections of casing, no less than ten (10) feet in length. The blank casing intervals shall utilize AISI Type 316L stainless steel casing meeting the requirements of ASTM A 312 or ASTM A 778. The blank casing shall be 10-inch diameter with a minimum wall thickness of 0.365-inch factory assembled in sections of not less than 20 feet in length. Well screen assembly shall include a 10-foot sump consisting of blank, AISI Type 316L stainless steel casing meeting the requirements of ASTM A 312 or ASTM A 778. The diameter and wall thickness of any screen pipe base shall be same as that of the blank casing between screens.

For bidding purposes, a screen slot size ranging from 0.020 to 0.045 inch should be assumed. Actual slot size and screen length will be reviewed by the ENGINEER based on the sieve analyses from the pilot bore hole.

If screens are supplied in lengths less than 20 feet, they shall be manufactured with AISI Type 316L stainless steel with weld rings optional and attached to each end. The weld rings shall be standard available lengths as requested by the CONTRACTOR and approved by the ENGINEER. The screen section ends shall be square to 1/16inch over the first two feet of the assembly and the assembly straight to within 1/8-inch over any 10 foot length of screen. If weld rings are not used, the screen section ends shall be plain end beveled."

#### **D. DRAWINGS**


- 1. Drawing C-2.0: Delete the label "Hardy Road" on the north-south road and replace with "Mathis Road".
- 4. Drawing C-4.0: Delete the label "Hardy Road Bore" and replace with "Mathis Road Bore".
- 5. Replace Drawing C-7.0 in its entirety.
- 6. Replace Drawing C-8.0 in its entirety.

The PreProposal Sign In Sheet is attached.

## ACKNOWLEDGEMENT BY RESPONDENT

Each Respondent shall acknowledge receipt of this Addendum in the space provided in the Price Proposal.

February 7, 2012 LBG-Guyton Associates TBPE No. F-4432



#### SUBMITTAL CHECKLIST

Project Name: <u>Desalination Production Well Construction Services – Package I, Wells BGD 5-8</u> Solicitation Number: <u>B-11-036-DD</u>

Use this checklist to ensure that the entire proposal packet is complete by checking off each item included in both envelopes. Sign and date this form and include this page with each submittal.

## **ORIGINAL SUBMITTAL-1** (sealed envelope or box)

🔲 Submittal Checklist	
Price Proposal	
Good Faith Effort Plan (Reference SIR-4 and SIR -5)	
Financial Statement	
Conflict of Interest Questionnaire	
Bid Bond/Cashier's Check	
🗌 W-9	
TWDB-0459	
Proof of Insurability (Letter from Insurer or Sample Certificate of Insurance)	
Respondent Questionnaire	
Background, Experience, and Qualifications narrative (Reference page SIR-1, SIR-2 & SI	R-3)
Past Experience	
References (with contact information provided)	
Proposed Plan and Quality Program narrative (Reference page SIR-3)	
Safety Program narrative (Reference page SIR-4)	
Acknowledgement of Addendum(s)	
COPIES -7 (sealed envelope or box)	
🔲 Submittal Checklist	
Respondent Questionnaire	
Background, Experience, and Qualifications narrative (Reference page SIR-1, SIR-2 & SI	₹-3)
Past Experience	
References	
Proposed Plan and Quality Program narrative (Reference page SIR-3)	
Safety Program narrative (Reference page SIR-4)	
Acknowledgement of Addendum(s)	
I certify that the proposal packet submitted includes the items as indicated above.	

Signature

Date

**Printed Name** 

Title

## PRICE PROPOSAL

PROPOSAL OF	, corporation,
a partnership consisting of	
an individual doing business as	

## THE SAN ANTONIO WATER SYSTEM:

Pursuant to Instructions and Invitations to Respondent, the undersigned proposes to furnish all labor and materials as specified and perform all work required for the construction of wells and appurtenances, San Antonio Water System Job Number <u>10-8610</u> in accordance with the Plans and Specifications for the following prices to wit:

## **PRICE SCHEDULE - UNIT PRICE**

Schedule of prices for CONSTRUCTION OF PRODUCTION WELLS BGD-5 THROUGH BGD-8 in accordance with the Contract Documents. Respondent must complete entire schedule.

Notes:

1. Total price includes costs for furnishing all tools, equipment, materials, supplies and manufactured articles and furnishing all labor, transportation, and services, including fuel power, water and essential communication and performing all the work, or other operations required for the contract in strict accordance with the contract documents. Any item not specifically called out under each unit item shall be included under a unit item listed that is closely related to a missing item. CONTRACTOR is directed to the Measurement and Payment section of this document for a description of each unit item.

2. LS LJ LF	F = Linear feet	HR = Hour CF = Cubic feet GAL = Gallon	EA =	Sacks Each Tons	SY = Squ	bic yard are yard Acre			
Item No.	I	Description	Estimated Quantity	Unit	Unit Price	Extended Amount			
PART 1: Production Well Construction (Four (4) Sites)									
1.	Drill Pilot Hole		7,800	LF	\$	\$			
	Unit Price in W	ords			·				
2.	Pilot Hole Geor (Base Bid)	hysical Logging Suite	4	EA	\$	\$			
	Unit Price in W	ords							
3.	Perform Nucle (NMR) Log	ar Magnetic Resonance	2	EA	\$	\$			
	Unit Price in W	ords		<u> </u>					
		DD_1	1		ADDENI	DUMNO 1			

Item No.	Description	Estimated Quantity	Unit	Unit Price	Extended Amount
4.	Post Processing of Geophysical Logging Data When Nuclear Magnetic Resonance Log is Run	2	EA	\$	\$
	Unit Price in Words				
5.	Complete Water Sampling Operation of Pilot Hole Between Depths of 800 to 1,200 feet	2	EA	\$	\$
	Unit Price in Words				
6.	Complete Water Sampling Operation of Pilot Hole Between Depths of 1,201 and 1,900 feet	2	EA	\$	\$
	Unit Price in Words				
7.	Additional Development Pumping During Water Sampling Operation	36	HR	\$	\$
	Unit Price in Words		<u></u>		
8.	Abandonment of Pilot Hole	1,000	LF	\$	\$
	Unit Price in Words				
9.	Ream Pilot Hole to a Minimum Nominal 22-inch Diameter	4,290	LF	\$	\$
	Unit Price in Words				
10.	Underream Pilot Hole to a Minimum Nominal 20-inch Diameter	2,410	LF	\$	\$
-	Unit Price in Words				
11.	Continuous Alignment Survey and Caliper Survey of Reamed Borehole	4	EA	\$	\$
	Unit Price in Words				
12.	Furnish and Install 16-inch nominal diameter High-Strength, Low-Alloy (ASTM A606-04) Steel Casing (Base Bid)	4,290	LF	\$	\$
-	Unit Price in Words				
13.	Caliper Survey of Underreamed Borehole	4	EA	\$	\$
	Unit Price in Words				

Job No.: 10-8610

SAWS Desalination Production Well Construction Services – Package, Wells BGD 5-8 B-11-036-DD

B-11-03 Item No.	Description	Estimated Quantity	Unit	Unit Price	Extended <u>Amount</u>
14.	Furnish and Install 10-inch Nominal Diameter, Continuous-Slot, Wire- Wound, Rod-Based, Stainless Steel, Screen (Base Bid)	1,200	LF	\$	\$
	Unit Price in Words				
15.	Furnish and Install 10-inch Nominal Diameter, Type 316L Stainless Steel Blank Pipe (Base Bid)	1,530	LF	\$	\$
	Unit Price in Words				
16.	Furnish and Install Filter Pack	2,730	LF	\$	\$
	Unit Price in Words				
17.	Furnish and Emplace API Class A Cement with Approved Additives	4,290	LF	\$	\$
	Unit Price in Words				
18.	Well Development, Step Tests, Constant- Discharge Pumping Test and Recovery	4	EA	\$	\$
-	Unit Price in Words				
19.			EA	\$	\$
-	Unit Price in Words				
20.	Furnish, Install and Remove Temporary Piping, Booster Pumps, Valves and Road Crossings to Convey Development and Pumping Test Waters from BGD-8	. 1	EA	\$	\$
-	Unit Price in Words				
21.	Furnish, Install and Remove Irrigation System for Area A	1	EA	\$	\$
-	Unit Price in Words				<u> </u>
22.	Furnish, Install and Remove Irrigation System for Area B	1	EA	\$	\$
-	Unit Price in Words				
23.	Operation of Irrigation System Unit Price in Words	800	HR	\$	\$

Item No.	Description	Estimated Quantity	Unit	Unit Price	Extended Amount
24.	Water Quality Sampling and Analyses	4	EA	\$	\$
	Unit Price in Words				
25.	Well Disinfection	4	EA	\$	\$
	Unit Price in Words				
26.	Final Well Color Video Log	4	EA	\$	\$
	Unit Price in Words				
27.	Standby Time at the Direction of the ENGINEER	100	HR	\$	\$
	Unit Price in Words				
28.	Additional Hours of Pumping for Constant-Discharge Pumping Test	90	HR	\$	\$
	Unit Price in Words				
29.	Furnish and Install Pressure Transducer, Polyurethane Cable, External Battery and Communication Cable	2	EA	\$	\$
	Unit Price in Words				
	SUBTOTAL (Part 1)	\$			
			(Price	in Figures)	
	Subtotal Price in Words				
	2: Site Work				
1.	Site Clearing	4	EA	\$	\$
	Unit Price in Words				
2.	Erosion Control	4	EA	\$	\$
	Unit Price in Words				
3.	10-Foot by 10-Foot Chain Link Fence with Gate	2	EA	\$	\$
4.	Extra Fencing	1,000	LF	\$	\$
	Unit Price in Words				
5.	Gates	4	EA	\$	\$
	Unit Price in Words				
6.	Excavation for Water Storage Ponds	12,000	CY	\$	\$
	Unit Price in Words				

Item No.	Description	Estimated Quantity	Unit	Unit Price	Extended <u>Amount</u>
7.	Corrugated Galvanized Metal Pipe (24" Dia) at Water Storage Pond	200	ĹF	\$	\$
	Unit Price in Words				
8.	Rock RipRap (8" Depth) at Water Storage Pond Culverts	100	SY	\$	\$
	Unit Price in Words				
9.	Hydromulch Seeding of Native Grass in Disturbed Areas	60	0.1 Acre	\$	\$
	Unit Price in Words				
10.	Noise Barrier	400	LF	\$	\$
	Unit Price in Words				
	SUBTOTAL (Part 2)	\$			
			(Prie	ce in Figure	s)
	Subtotal Price in Words				
PAR'	Г 3: Mathis Road Bore Crossings				
	following items should be completed by tation of the bid.	the Bidder.	These i	items may	be used in the
1.	Gravel Driveway	30	SY	\$	\$
	Unit Price in Words	· .		······	
2.	Remove and Replace Existing Wire Fence	120	LF	\$	\$
	Unit Price in Words				
3.	Hydromulching	430	SY	\$	\$
	Unit Price in Words				
4.	Temporary Sediment Control Fence	285	LF	\$	\$
	Unit Price in Words				
5.	14-Inch High Density Polyethylene Pipe (DR 11)	280	LF	\$	\$
	Unit Price in Words				
6.	Pipe Fittings, all sizes and types	500	LB	\$	\$
	Unit Price in Words				
7.	Hydrostatic Testing	1	EA	\$	\$
	Unit Price in Words				

Job No.: 10-8610

SAWS Desalination Production Well Construction Services – Package, Wells BGD 5-8 B-11-036-DD

Item No.	Description	Estimated Quantity	Unit	Unit Price	Extended Amount
8.	Jacking, Boring, or Tunneling 30 Inches Unit Price in Words	70	LF	\$	\$
9.	Jacking, Boring, or Tunneling 66 Inches Unit Price in Words	70	LF	\$	\$
10.	Steel Casing 30 Inches Unit Price in Words	70	LF	\$	\$
11.	Steel Casing 66 Inches Unit Price in Words	70	LF	\$	\$
	SUBTOTAL (Part 3)	\$	(Price	e in Figures)	
	Subtotal Price in Words				
The fo	<b>4: Additional Bid Items</b> collowing items should be completed by the tion of the bid.	he Bidder.	These it	ems may be	e used in the
1.	Furnish and Operate a Minimum 135 Horsepower Track Dozer	4	6 HR	\$	\$
	Unit Price in Words				
2.	Add for Additional Operation of Minimum 135 Horsepower Track Dozer	60	HR	\$	\$
	Unit Price in Words				
3.	Furnish and Operate a Minimum 70 Horsepower Track Dozer	4	6HR	\$	\$
	Unit Price in Words				
4.	Add for Additional Operation of Minimum 70 Horsepower Track Dozer	60	HR	\$	\$
	Unit Price in Words				
5.	Furnish and Install Centrifugal Pump and Piping to Pump Water From Water Storage Pond A	1	EA	\$	\$
	Unit Price in Words				
6.	Operation of Centrifugal Pump to Pump Water From Water Storage Pond A	200	HR	\$	\$
	Unit Price in Words				

Item No.	Description	Estimated Quantity	Unit	Unit Price	Extended Amount		
	SUBTOTAL (Part 4)	\$					
			(Price	e in Figures)			
	Subtotal Price in Words						
	SUBTOTAL (Parts 1, 2, 3 and 4)	\$					
			(Price	in Figures)			
	Subtotal Price in Words						
PART	5: Project Mobilization/Demobilization						
1.	Mobilization/Demobilization for Parts 1, 2, 3 and 4 (See NOTE on PP-7.)	1	LS	\$	\$		
	Unit Price in Words		<u> </u>				
2.	Drilling Rig Setup, Site Leveling and Fencing at Production Well Sites (Part 1) (See NOTE on PP-7.)	4	EA	\$	\$		
	Unit Price in Words						
	SUBTOTAL (Part 5) Percent	\$					
	(Maximum 10% of Subtotal Parts 1 - 4)	·			ce in Figures)		
	Unit Price in Words						
PART	6: Preparation of Right of Way (ROW)						
	llowing items should be completed by the tion of the Price Proposal.	Respondent.	These i	items may b	e used in the		
1.	Preparing Right of Way for Part 3	1	LS	\$	\$		
	Unit Price in Words						
	SUBTOTAL (Part 6)						
	Percent (Maximum 5% of Subtotal Part 3)	\$	(Pri	ce in Figures	.)		
	Unit Price in Words						

NOTE: The sum of Part 5, Items 1 and 2 shall not exceed ten percent (10%) of the TOTAL PRICE (Part 1, Part 2, Part 3 and Part 4). Part 6, Item 1 shall not exceed five percent (5%) of the TOTAL PRICE for Part 3. In the event of a discrepancy between the written percentage and dollar amount shown for Project Mobilization/Demobilization and Preparation of Right of Way items, the written percentage will govern. If the percentage written exceeds the allowable maximum stated for mobilization and or preparation of right of way, SAWS reserves the right to cap the amount at the percentages shown and adjust the extensions of the proposal price items accordingly.

TOTAL BASE PRICE (Parts 1, 2, 3, 4, 5 and 6)

(Price in Figures)

(Price in Words) \_\_\_\_\_\_

## PART 7: Addenda Verification

The Respondent acknowledges receipt of the following addenda:

No	Dated	Signed
No	Dated	Signed
No	Dated	Signed

\$

OWNER RESERVES THE RIGHT TO ACCEPT THE OVERALL MOST RESPONSIBLE PRICE PROPOSAL.

The Respondent offers to construct the Project in accordance with the Contract Documents for the contract price, and achieve final completion within <u>365</u> calendar days after the start date, as set forth in the Authorization to Proceed. The Respondent understands and accepts the provisions of the contract Documents relating to liquidated damages of the project if not completed on time.

Complete the additional requirements of the Price Proposal which are included in the SUBMITTAL CHECKLIST.

## **PRODUCTION WELL TABLE**

	uction II No.	Estimated Pilot Hole Depth, ft	Estimated 16- inch Low Alloy Casing Depth and Length, ft	Estimated 10- inch Stainless Steel Casing (With 80' Lap) Length, ft	Estimated Length of Stainless Steel Rod Base Screen, ft	Estimated Depth to Top of 10-inch Screen, ft	Estimated Gravel Pack Length, ft	Estimated Total Well Depth, ft
Site 5								
	BGD-5	1,900	1,020	410	300	1,030	720	1,650
<u>Site 6</u>								
 	BGD-6	1,900	1,040	340	300	1,050	650	1,600
<u>Site 7</u>		4.050	1.000				700	4 700
	BGD-7	1,850	1,090	390		1,100	700	1,700
Site 8								
	BGD-8	1,850	1,140	390	300	1,150	700	1,750

.

## **PROPOSAL CERTIFICATION**

Accompanying this proposal is a Bid Bond or Certified or Cashier's Check on a State or National Bank payable to the Order of the San Antonio Water System for \_\_\_\_\_\_\_ dollars (\$\_\_\_\_\_\_\_), which amount represents five percent (5%) of the total bid price. Said bond or check is to be returned to the bidder unless the proposal is accepted and the bidder fails to execute and file a contract within 10 calendar days after the award

of the Contract, in which case the check shall become the property of said San Antonio Water System, and shall be considered as payment for damages due to delay and other inconveniences suffered by said San Antonio Water System due to the failure of the bidder to execute the contract. The San Antonio Water System reserves the right to reject any and all bids.

It is anticipated that the Owner will act on this proposal within 60 calendar days after the bid opening. Upon acceptance and award of the contract to the undersigned by the Owner, the undersigned shall execute standard San Antonio Water System Contract Documents and make Performance and Payment Bonds for the full amount of the contract within 10 calendar days after the award of the Contract to secure proper compliance with the terms and provisions of the contract, to insure and guarantee the work until final completion and acceptance, and the guarantee period stipulated, and to guarantee

payment of all lawful claims for labor performed and materials furnished in the fulfillment of the contract.

It is anticipated that the Owner will provide written Authorization to Proceed within 30 days after the award of the Contract.

The Contractor hereby agrees to commence work under this Contract within seven (7) calendar days after issuance by the SAWS of the written Authorization to Proceed. Under no circumstances shall the work commence prior to Contractor's receipt of SAWS issued, written Authorization to Proceed. Work shall be completed in full within \_\_\_\_\_ consecutive calendar days.

The undersigned certifies that the bid prices contained in the proposal have been carefully checked and are submitted as correct and final.

In completing the work contained in this proposal the undersigned certifies that bidder's practices and policies do not discriminate on the grounds of race, color, religion, sex or national origin and that the bidder will affirmatively cooperate in the implementation of these policies and practices.

Signed:

Company Representative

Company Name

Address

Please return bidder's check to:

Company Name

Address



EXHIBIT "B"

# Good Faith Effort Plan for Construction **SUBCONTRACTS**

for

NAME OF PROJECT:					
SECTION A - CONTRACTO	OR INFORM	IATION:			
Name of Firm:					
Address:					
City:			State:		Zip:
Contact Person:			Telephone:	<u> </u>	
Email Address:				Fax:	
ls your firm Certified:	Yes	No:	Certification Agency that granted SMWB certificate/s:		
Type of Certification:	\$	5BE	WBE	MBE	

1. List ALL SUBCONTRACTORS/SUPPLIERS that will be utilized on this project/contract.

	Name & Address of Company	Scope of Work/Supplies to be Performed/Provided by Firm	Estimated Contract (dollar) Amount on this Project	Certification Type & Certification Agency
1.				
2.				
3.				
4.				
5.				

#### **SECTION B. – SMWB COMMITMENTS**

The SMWB goal on this project is <u>17</u>%

1. The undersigned proposer has satisfied the requirements of the BID specification in the following manner (please check the appropriate space):

\_\_\_\_\_ The proposer is committed to a minimum of <u>17 %</u> SMWB utilization on this contract.

\_\_\_\_\_ The proposer, (if unable to meet the SMWB goal of <u>17%</u>), is committed to a minimum of <u>%</u> SMWB utilization on this contract. (If contractor is unable to meet the goal, please fill out Section C and submit documentation demonstrating good faith efforts).

2. Name and phone number of person appointed to coordinate and administer the SMWB requirements on this project.

Name:	
Title:	
Phone Number:	

# IF THE SMWB GOAL WAS MET, PROCEED TO AFFIRMATION AND SIGN THE GFEP. IF GOAL WAS NOT MET, PROCEED TO SECTION C.

#### SECTION C – GOOD FAITH EFFORTS (Fill out only if the SMWB goal was not achieved).

List all firms you contacted with subcontracting/supply opportunities for this project that will not be utilized for the contract by choice of the proposer, subcontractor, or supplier. Written notices to firms contacted by the proposer for specific scopes of work identified for subcontracting/supply opportunities must be provided to subcontractor/supplier not less than five (5) business days prior to bid/proposal due

**<u>date</u>**. The following information is required for all firms that were contacted of subcontracting/supply opportunities.

Scope of Work/Supplies to be Performed/Provided by Firm	ls Firm SMWB Certified?	Date Written Notice was Sent & Method (Fax, Letter, E-Mail, etc.)	Reason Agreement was not reached?
			L
			<u> </u>
	<del>_</del>		
	Work/Supplies to be Performed/Provided	Work/Supplies to be SMWB Performed/Provided Certified2	Work/Supplies to be     IS Firm     Notice was Sent &       Performed/Provided     SMWB     Method (Fax,

(Use additional sheets as needed)

In order to verify a proposer's good faith efforts, please provide to SAWS copies of the written notices to all firms contacted by the proposer for specific scopes of work identified in relation to the subcontracting/supply opportunities in the above named project. Copies of said notices must be provided to the SMWB Program Manager within five (5) business days after the response is due. Such notices shall include information on the plans, specifications, and scope of work.

2. Did you attend the pre-bid conference scheduled for this project? \_\_\_\_\_ Yes \_\_\_\_\_ No

- 3. List all SMWB listings or directories, contractor associations, and/or any other associations utilized to solicit SMWB Subcontractors/suppliers.
- 4. Discuss efforts made to define additional elements of the work proposed to be performed by SMWBs in order to increase the likelihood of achieving the goal:

5. Indicate advertisement mediums used for soliciting bids from SMWBs. (Please attach a copy of the advertisement(s):

#### **AFFIRMATION**

I hereby affirm that the above information is true and complete to the best of my knowledge. I further understand and agree that, this document shall be attached thereto and become a binding part of the contract.

Name and Title of Authorized Official:

Name: \_\_\_\_\_

Title: \_\_\_\_\_

Signature: \_\_\_\_\_\_Date: \_\_\_\_\_\_Date: \_\_\_\_\_\_Date: \_\_\_\_\_\_

NOTE:

This Good Faith Effort Plan is reviewed by SAWS Contracting Department. For questions and/or clarifications, please contact Marisol V. Robles, SMWB Manager, at 210-233-3420.

#### **DEFINITIONS:**

**Prime Consultant/Contractor:** Any person, firm partnership, corporation, association or joint venture which has been awarded a San Antonio Water System contract.

**Subconsultants/contractor:** Any named person, firm partnership, corporation, association or joint venture identified as providing work, labor, services, supplies, equipment, materials or any combination of the foregoing under contract with a prime consultant/contractor on a San Antonio Water System contract.

**Small, Minority and Woman Business (SMWB):** All business structures Certified by the Small Business Administration, Texas State Comptroller's Office, or the South Central Texas Regional Certification Agency that are 51% owned, operated, and controlled by a Small Business Enterprise, a Minority Business Enterprise, or a Woman-owned Business Enterprise.

**Small Business Enterprise (SBE):** A business structure that is Certified by the Small Business Administration, Texas State Comptroller's Office or the South Central Texas Regional Certification Agency as being 51% owned, operated and controlled by someone who is legally residing in or a citizen of the United States, and the business structure meets the U.S. Small Business Administration's (SBA) size standard for a small business within the appropriate industry category

**Minority Business Enterprise (MBE):** A business structure that is Certified by the Small Business Administration, Texas State Comptroller's Office or the South Central Texas Regional Certification Agency as being 51% owned, operated, and controlled by an ethnic minority group member(s) who is legally residing in or a citizen of the United States. For purposes of the SMWB program, the following are recognized as minority groups:

- a. African American Persons having origins in any of the black racial groups of Africa as well as those identified as Jamaican, Trinidadian or West Indian.
- b. Hispanic American Persons of Mexican, Puerto Rican, Cuban, Spanish or Central or South American origin.
- c. Asian-Pacific American Persons having origins in any of the original peoples of the Far East, Southeast Asia, the Indian subcontinent or the Pacific Islands.
- d. Asian-Indian American Persons whose origins are from India, Pakistan, Bangladesh or Sri Lanka.
- e. American Indian/Native American Persons having no less than 1/16 percentage origin in any of the American Indian Tribes, as recognized by the U.S. Department of the Interior's Bureau of Indian Affairs and as demonstrated by possession of personal tribal role documents.

**Women Business Enterprise (WBE):** A business structure that is Certified by the Small Business Administration, Texas State Comptroller's Office or the South Central Texas Regional Certification Agency as being 51% owned, operated and controlled by a woman or women who are legally residing in or citizens of the United States.

African American Business Enterprise (AABE): A business structure that is Certified by the Small Business Administration, Texas State Comptroller's Office or the South Central Texas Regional Certification Agency as being 51% owned, operated and controlled by African American minority group member(s) who are legally residing in or are citizens of the United States.

**Joint Venture:** A limited association of two or more persons to carry out a single business enterprise for profit, for which purpose they combine their property, money, efforts, skills and knowledge.

#### **Contractor's Payment to Sub-Contractors:**

The contractor will be required to report the actual payments to all subcontractors, utilizing the Subcontracting Payment and Utilization Reporting (S.P.U.R.) System, in the time intervals and format prescribed by SAWS. This information will be utilized for SMWB participation tracking purposes. Any unjustified failure to comply with the committed SWMB levels may be considered breach of contract.

#### Web Submittal of Subcontractor Payment Reports:

The Contractor is required to electronically submit monthly subcontractor payment information utilizing the Sub-contracting Payment and Utilization Reporting (S.P.U.R.) System, beginning with the first SAWS payment for services under the contract, and with every payment thereafter (for the duration of the contract). Electronic submittal of monthly subcontractor payment information will be accessed through a link on SAWS' "Business Center" web page.

The Contractor and all subcontractors will be provided a unique log-in credential and password to access the SAWS subcontractor payment reporting system. The link may also be accessed through the following internet address: https://saws.smwbe.com/

#### **SECTION 01322**

## **CONSTRUCTION PHOTOGRAPHS AND VIDEO SURVEYS**

#### PART 1 – GENERAL

#### 1.01 GENERAL

- A. CONTRACTOR shall be responsible for the production of digital construction photographs as provided herein. CONTRACTOR shall provide construction photographs taken on first working day of each month, prior to mobilization at drilling sites, during drilling and other significant stages of construction. SAWS's Representative shall designate the subject of each photograph.
- B. The CONTRACTOR shall be responsible for production and delivery of three digital copies of a preconstruction videotape condition survey of existing access corridors including about 3.5 miles along Mathis Road and Hardy Road and drilling locations in the wellfield as specified herein.

## 1.02 QUALITY

All photographs shall be digital color photographs of commercial/professional quality using the highest resolution setting available on the camera (minimum 3 megapixels). Digital photographs shall be identified with description of view, and date/time code in the file metadata. Photographs shall be provided on a CD-ROM in .JPEG format. Prints of photographs shall be printed on professional quality photographic paper in a 4-inch by 6-inch size and enclosed in clear plastic binders. Each print shall be marked with the name and number of contract, name of CONTRACTOR, description and location of view and identity of photographer in file metadata. All video surveys of wells and preconstruction video shall be provided on a DVD and be capable of being played on stand-alone DVD players or computer DVD drives.

#### 1.03 VIEWS AND QUANTITIES

Each month, an average of 25 exposures shall be taken as directed by the ENGINEER. Provide photographs showing the preconstruction site, construction progress and the post construction site, as directed by ENGINEER.

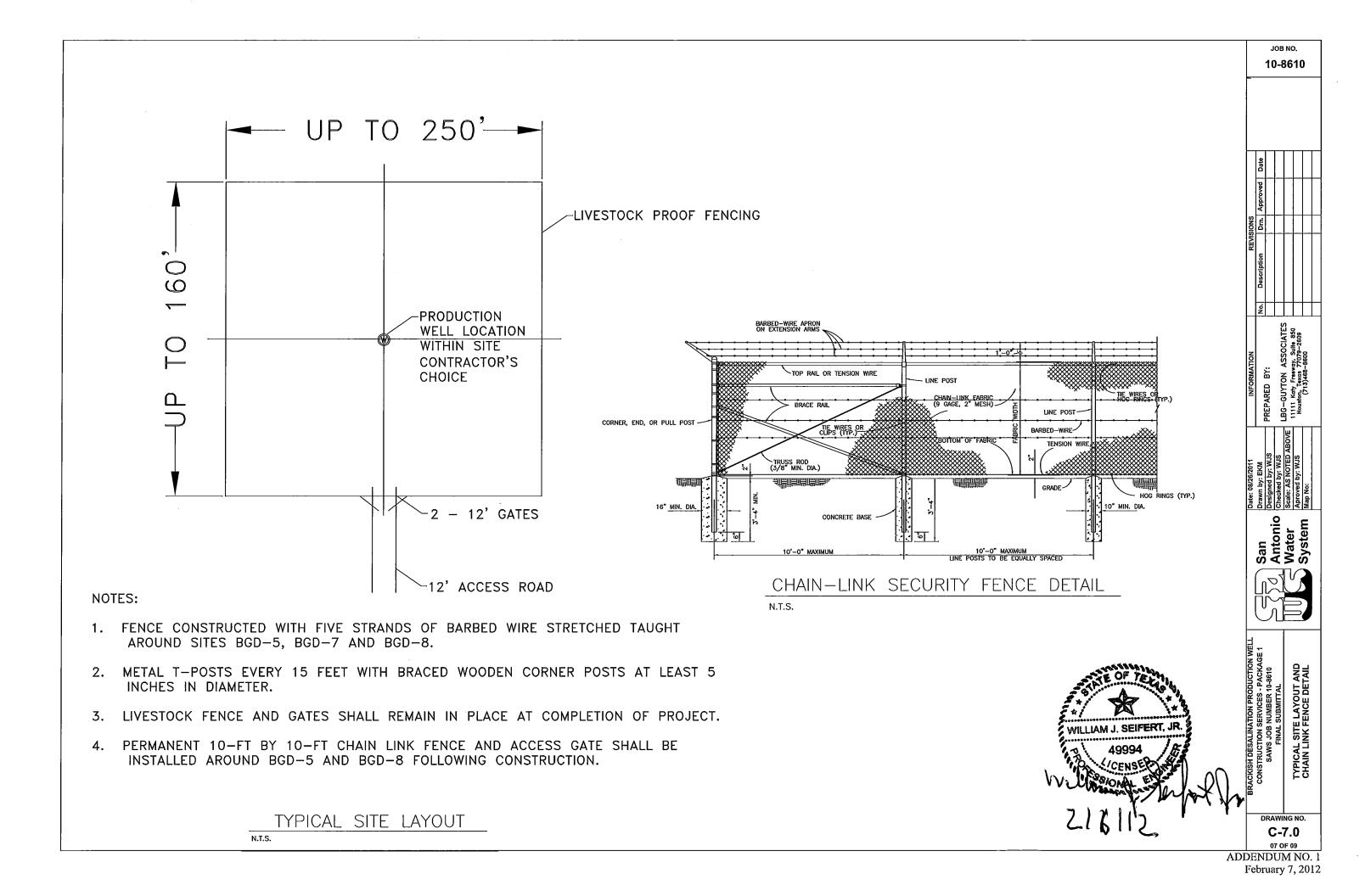
## PART 2 – PRODUCT (NOT USED)

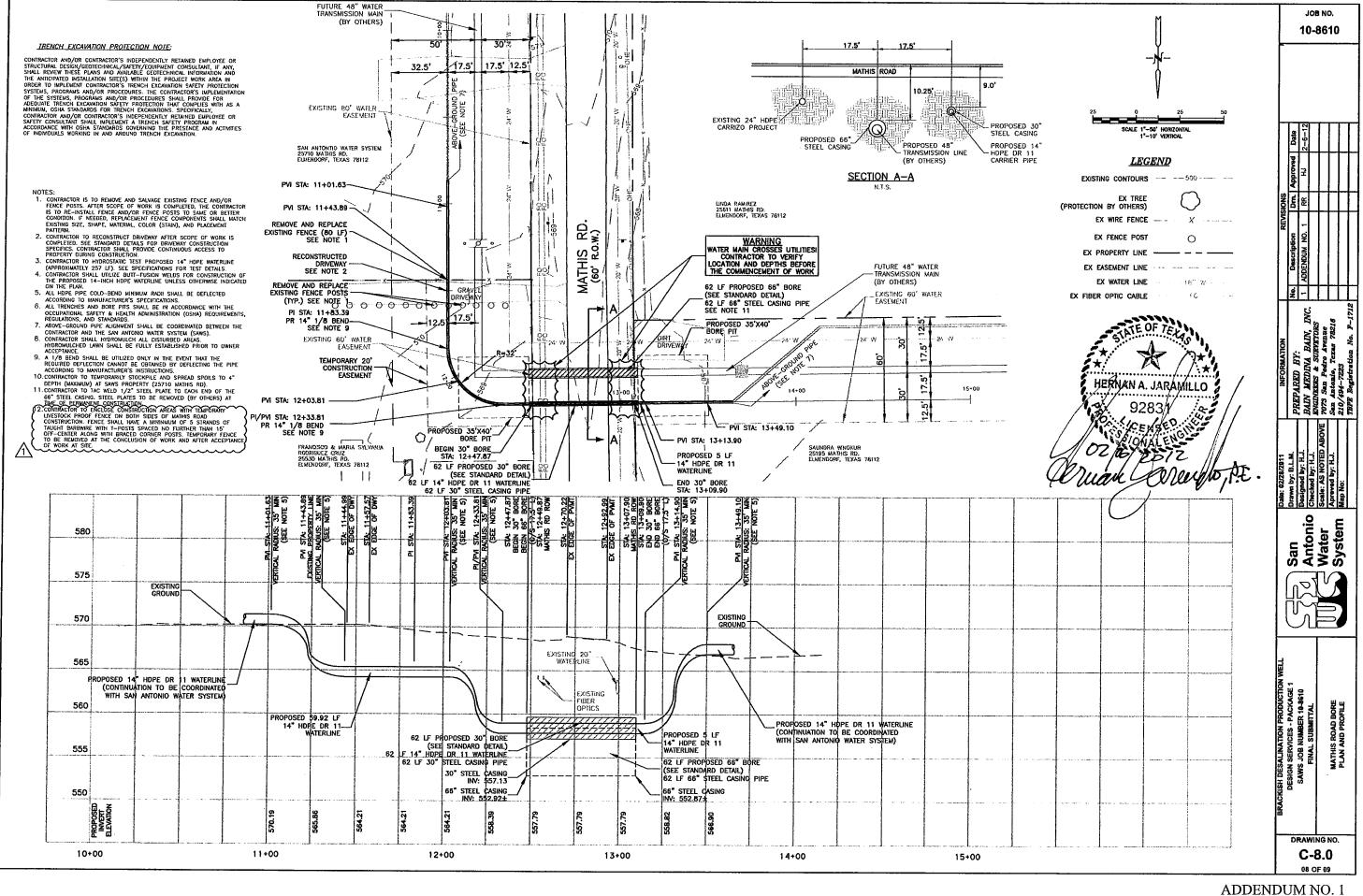
#### PART 3 – EXECUTION

#### 3.01 EXECUTION

- A. These photographs shall be submitted with the CONTRACTOR'S application for progress payment on a CD-ROM in .JPEG format and on photographic quality paper in a bound notebook.
- B. Technique is to present important factual details with high resolution, minimum distortion, maximum depth-of-field and sharpness. Views shall adequately illustrate project status or condition of construction.

## **END OF SECTION**





February 7, 2012

# Attendance Sheet

Pre-Proposal Meeting

SAWS Desalination Production Well Construction Services - Package I, Wells BGD 5-8

Tuesday, January 31, 2012 at 10:00 a.m.

Conference Room at ASR Wellfield Office, Elmendorf, Texas

	-	Telephone Number	
Name	Representing	Fax Number	E-Mail Address
		936-756-7721	m hark ness @
MARK HARKNESS	WEISINGER INC.	936-756-7723	Weisingerinc. com
		713-466-5001	Scwilburg Olaynochristenson. Co
DEANCINICSURN	LANNE	713-466-8397	
		210-628-1090	Shawn. Marlow@alsayinc.co
Shawn Marlow	ALSAY	210-232-1406	
	Roman Mars Roman	323 263 4111	Choherd@roscoernoss. com
Charlie Hoherd	Roscoe Moss Company.	323 263 4497	CHONELO & LOSCOEMOSS.
		COG9.8000	Joit inte hygy my for KMORRISON DISAUS, ORD.
John Saidant	LBb. Unenton AHSDC		and the standard
	LBU. Unington AUSDO SAULS	1. 408 994	
REVIN MORRISON	SAULS		KMORRISON & SAW, OK).
		512-3274640	bstein@lbg-gayton co
Bill Stein	2BG-Guyton Assa.	512 694-9640	all co
	(1)	210-233-3372	ddwyer@saws,
Diaraverge	Saws	210-293-5218	adaya
	· · · · · · · · · · · · · · · · · · ·	303 857 7540	Frothange @ Mydo Resource . co
TRED ROTHAUge	HYDRO RESOURCES	303 857 3826	
		210 4947223	rrincon@bmbi.com
Russell RINCON	BAIN MEDINA BAIN		
MARK CENTENNIAL	SAQUE	210 233-2963	mentennial@sows.org

# Attendance Sheet

Pre-Proposal Meeting

SAWS Desalination Production Well Construction Services - Package I, Wells BGD 5-8

Tuesday, January 31, 2012 at 10:00 a.m.

Conference Room at ASR Wellfield Office, Elmendorf, Texas

N.T.		Telephone Number		
Name	Representing	Fax Number	E-Mail Address	
Chuck Auski How			ChALLBRI HOND LayNEChRistonsen	
MUCK AUBR. HON	LayNo	281-627-6870	Lay No Christonsen	~ ~0/U
				ļ
				, I
				1
				1
				1
		·····		1
				1
	· · · ·		····	I
				1
		,		1
				1
	L			
		· · · · · · · · · · · · · · · · ·		

# Attendance Sheet

Pre-Proposal Field Visit

SAWS Desalination Production Well Construction Services - Package I, Wells BGD 5-8

Tuesday, January 31, 2012 at 10:00 a.m.

Conference Room at ASR Wellfield Office, Elmendorf, Texas

		Telephone Number	
Name	Representing	Fax Number	E-Mail Address
MARK HARKNESS	WEISINGER INC.	936-756-7721 936-756-7723	Mharkness & Weisingerine, con
Shown Marlow	Alsay	210 - 658 - 1090 210 - 232 - 1406	Shown. Marlow@ alsayinc. com
DEAN WILBURN	LAYNE	713-466-5001 713-466-8397	dowilburn eraymechristensen.com
Chuck ALBRi Hon'	Layno	713-627-6870	Christenson. com
Fred Romange	Hypro Resources	303 857 7540 303 857 3826	Frothange hydro resources
LEVIN MORREM	Souls	210 233-3667	KNOREKON @ SALUS, aND.
Russel RINCON	BAIN MEDINA BAIN	210 494 7223	rrincon @bmbi.com